

Cryptocurrency and blockchain: Ready for prime time?

A special report by the Portfolio Advisory Group – U.S. Equities

Click <u>here</u> for author's contact information.

All values in U.S. dollars and priced as of September 7, 2017, market close, unless otherwise noted.

Disseminated: Sep 12, 2017 07:56ET; Produced: Sep 11, 2017 14:20ET

For important disclosures, see <u>page 8</u>.



Wealth Management

Cryptocurrency and blockchain: Ready for prime time?



Lindsay Strickland lindsay.strickland@rbc.com

Bitcoin headlines change by the hour, and double-digit price movements are common place. Bitcoins appear to have become an eponym, when in reality, over 900 cryptocurrencies are in existence. We do not recommend investing in cryptocurrencies, because the usage, need, supply, governance, and valuation are all still unclear. However, the underlying blockchain technology is far more interesting, and many established corporations agree.

Bitcoin landed on the map by making headlines with the demise of Silk Road

A cryptocurrency is a digital currency using blockchain technology to record and verify transactions, and in its current form, receives no government oversight.

It all started in 2008. A programmer or group of programmers using the name Satoshi Nakamoto shared an idea for a currency named Bitcoin on an online message board. The idea behind Bitcoin was that it provided an exchange for trade that avoided interference from central banks and regulators.

Four years later, Bitcoins were used for transactions on the Silk Road online black market, which sold illegal goods and services. The site was shut down by the FBI in October 2013 and Bitcoins were seized by the U.S. government. Other versions of the website tried to launch, but were subsequently closed. However, the currency itself survived.

Scoring Bitcoins

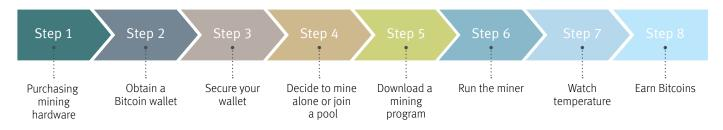
Only 21 million Bitcoins will ever be created, with the intent that no central authority can devalue the currency.

Anyone can buy a portion of a Bitcoin—they can be divided to the eighth of a decimal place. They can be purchased directly from an exchange with a bank account or Bitcoins and other cryptocurrencies can be traded on www.coinbase.com, a digital asset exchange company. Bitcoins can also be earned through the "mining" process as shown below. Mining is the process of verifying transactions and adding them to the public ledger, known as the blockchain.

The mining process

- Step 1: The mining hardware is inserted into the user's computer for processing power.
- Step 2: Bitcoins are stored in digital wallets encrypted to protect the currency, and can be obtained from My Wallet, BitcoinQT, Armory, or Multibit websites.

The mining process



Source - Chart from the article <u>How to Mine Bitcoins</u> provided by <u>wikiHow</u>, a wiki building the world's largest and highest quality how-to manual, where you can find author credits and edit the wiki article. Content on wikiHow can be shared under a <u>Creative Commons License</u>

- **Step 3**: Secure the wallet via a two-factor authentication process and store it on a computer that doesn't have internet access (or use a memory stick).
- Step 4: Mine alone or join an established pool and split the rewards.
- Step 5: Download from CGminer or CFGminer.
- **Step 6**: Run the miner.
- Step 7: Make sure your hardware doesn't overheat.
- Step 8: Verify transactions and earn Bitcoins.

Approximately 100,000 merchants accept Bitcoin worldwide, and the largest appear to be Overstock.com and Expedia.com. All of those merchants often can offer a "pay with Bitcoin" option under their payment information. People can also use Bitcoin at sites such as eGifter to purchase gift cards for places that don't directly accept Bitcoins. Microsoft allows users to buy content with Bitcoin on Xbox and at the Windows Store.

The concept has paved the way for competing cryptocurrencies to emerge.

Imitation is the highest form of flattery

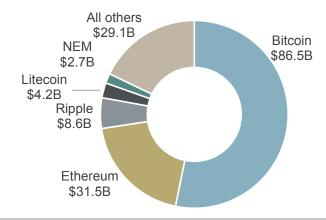
Bitcoin was the first cryptocurrency, and is still the largest, but is no longer the 800-pound gorilla, as there were more than 900 cryptocurrencies available over the internet as of July 2017.

The cryptocurrency that has peaked peoples' interest is Ethereum, founded in 2013 by 23-year-old Vitalik Buterin, born in Moscow. The blockchain

cryptocurrencies available over the internet as of July 2017.

There were more than 900

Market cap of leading cryptocurrencies



Source - RBC Wealth Management, coinmarketcap.com; data through 9/7/17

The material price changes produce weekly headlines with double-digit movements in each direction.

network it runs on allows embedded complicated information, including "smart contracts" that turn contractual terms into computer code and govern how they are executed. Ethereum is garnering interest from major companies. Its platform is considered so useful that JPMorgan Chase & Co. (JPM), Microsoft Corporation (MSFT), and dozens of other companies have formed the Enterprise Ethereum Alliance to research its potential.

Growing pains and volatility

Lately, Bitcoin and the related cryptocurrencies have suffered growing pains similar to other industries in their infancy. The material price changes produce weekly headlines with double-digit movements in each direction. The exchange supporting the currency experienced a flash crash in mid-June 2017. Bitcoin "split" on August 1, 2017, and Bitcoin Cash was launched.

Earlier this month, the Chinese government decided to crack down on the cryptocurrency market by declaring initial coin offerings illegal. An initial coin offering (ICO) is similar to an initial public offering, but in an ICO a company tries to raise funds through investors by releasing its own digital currency in exchange for another cryptocurrency, typically Bitcoin. Because this form of fundraising has drawn the attention of hackers, and in some instances they have stolen millions of dollars worth of digital currencies, the Securities and Exchange Commission (SEC) has begun to look at the offerings, as it believes ICOs are securities offerings and should be regulated by federal securities laws.

The rules are changing every day at a rapid pace for this developing concept.

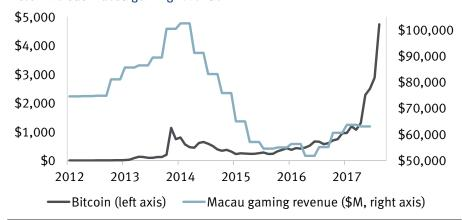
So, who has helped this unregulated, risky, and volatile asset reach bubble status?

The Chinese investor has a unique interest in Bitcoin

Bloomberg.com suggests the majority of Bitcoin traders are Chinese buyers. According to the Bloomberg.com article *Through Rally or Crash, Here's Why Bitcoin Buyers Are Nervous About China*, 98% of Bitcoin trading in the last half of 2016 was the yuan (data from bitcoinity.org).

News out of China has continued with reports (*The Wall Street Journal*, September 11, 2017) the government plans to shut down Bitcoin exchanges.

Bitcoin versus Macau gaming revenue



Source - Bloomberg, RBC Wealth Management; data through 8/31/17

RBC Global Asset Management reports that conversion between China's currency and cryptocurrency would no longer be allowed.

The timing of the initial stages of the bubble coincides almost perfectly with the decline of another market the Chinese have enthusiastically participated—Macau. In 2014 and 2015, the Chinese government focused on cleaning up corruption, which meant cracking down and punishing high rollers in Macau, and the gross gaming dollars declined substantially through less money wagered and visitation.

However, the chart above shows that money was potentially diverted to the fairly new asset class—Bitcoin.

Blockchain is the underlying technology to cryptocurrency and is considered transformative

Cryptocurrency appears too early and volatile for most investors right now, but we believe blockchain technology, the backbone technology for cryptocurrency, is worth exploring.

Blockchain is a digital ledger (also called the shared ledger). This means that not only does one entity see particular information, but several entities can see the same information. An example might be that not only does your bank have your home address, but your credit card company does as well. When that information needs to change (in this example, you move to a new home), one party makes the change, but all parties that can see the information must validate it and agree to change it. This information is added to existing information and forms a block. This completes the transaction.

The technology on which the currency has been built is seeing legitimate interest from large institutions as it has the potential to save substantial money and time for many mature, archaic, and duplicitous institutions. Supporters of the technology believe it will improve efficiency with clearing and settling transactions and reduce costs. The technology can accommodate smart contracts, where the deal or payment may only be accepted on specific terms or events. A seismic change to the settlement process with updated technology likely has implications in banking, insurance, payment processing, and health care—all complicated industries begging for more efficiencies and cost savings.

Digital Asset Holdings is a software company focused on building a distributed ledger for the financial services industry, with a JPMorgan veteran as CEO and 15 strategic investors from major banks and other corporations.

Cryptocurrency too volatile, blockchain more compelling

If someone wants to invest in cryptocurrencies, which we don't recommend, he or she can own the currency outright or invest in Bitcoin Investment Trust (GBTC) that was created in 2013 and trades over-the-counter (OTC). However, we would not recommend purchasing GBTC at this time as the trust historically trades at a premium to its net asset value (NAV).

Currently, there are no U.S. listed exchanged-traded funds (ETFs) that use Bitcoin as their primary investment objective. Notably, the SEC rejected

Cryptocurrency appears too early and volatile for most investors right now, but we believe blockchain technology is worth exploring.

There are three tangential plays where cryptocurrency is simply "gravy" and not material to earnings.

the registration of a Bitcoin-backed ETF submitted by the Winklevoss twins earlier this year due to the lack of oversight and regulation in the primary Bitcoin market, but it is exploring the idea again.

While no products exist today, the ETFs that are expected to launch using Bitcoin futures should be approached with a high level of caution. Remember, futures contracts do not provide the performance of the spot market they seek to track. Rather, futures contracts provide performance on the expected value of the spot market sometime in the future. Any fund using Bitcoin futures will not track the price of Bitcoin directly. We will need to wait and see how Bitcoin ETFs perform in the real world, but we recommend avoiding any Bitcoin ETF at the outset until we can truly gauge the risks of the Bitcoin futures market.

However, there are three tangential plays where cryptocurrency is simply "gravy" and not material to earnings:

- CBOE Holdings, Inc. (CBOE) announced on August 2, 2017, that it had entered into an exclusive agreement with Gemini Trust Company to use Gemini's Bitcoin market data for Bitcoin derivatives and indices to explore Bitcoin derivatives pending regulatory review, which could occur in Q4 2017 or early 2018. CBOE is in the Guided Portfolio: All Cap Growth, and we recommend buying CBOE shares based on the company's own merit, regardless of the Bitcoin optionality.
- Advanced Micro Devices Inc. (AMD) makes computer chips on graphics cards to generate new cryptocurrency units, specifically with Ethereum. RBC Capital Markets suggests AMD's graphics processing units (GPUs) are the "gold standard" today for mining Ethereum, but believes NVIDIA Corporation (NVDA) could release a new product that may be better. We recommend holding current positions of AMD at this level of valuation.
- NVIDIA, similar to AMD, makes chips that are used by cryptocurrency "miners" which RBC Capital Markets estimates could add greater than \$250M to revenue this year. We recommend holding current positions of NVDA at this level of valuation.

There are no public pure plays, but blockchain leaders within established business models make the most sense when evaluating an investment connected to the theme. Blockchain is not quantifiable to the following business models:

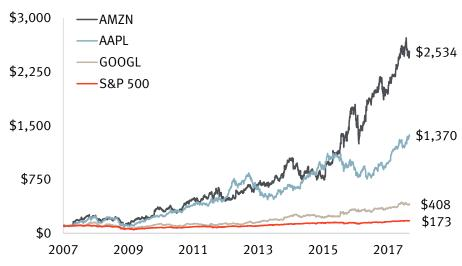
- Microsoft: In 2015, Microsoft and Ripple, a company that defines itself as connecting banks, payment providers, digital asset exchanges, and corporations to send money globally with blockchain technology, began working together on Microsoft's "blockchain as a service" product. Microsoft claims customers can develop, test, and deploy blockchain applications with Azure. We recommend holding current positions of Microsoft or initiating positions as Azure provides a catalyst.
- IBM is participating in blockchain and partnering with SecureKey Technologies, a private company based in Toronto. IBM is working to develop enterprise solutions that capitalize on the blockchain technology. We recommend holding IBM at this time, but wouldn't put new money to work until revenues and EPS return to growth.

A potential investor should question a currency not controlled by a government which seems to be controlled, in some ways, like the Wild West. • **Broadridge Financial Solutions** (BR) is building a first iteration of a blockchain platform for proxies, as the company manages 85% of North American proxy voting and 50% in the rest of the world.

Not prime time ready

The time has come to understand cryptocurrency and blockchain as the market has become substantial, but it's not necessarily time to buy. The market is undergoing continual and rapid change. Speculative and euphoric bubbles and market corrections are part of the lifecycle of new technologies. A potential investor should question a currency not controlled by a government which seems to be controlled, in some ways, like the Wild West. Valuation has no precedent, and the ultimate use is still questionable. As maturity and certainty evolve, we believe money can still be made. Even 10–15 years after Apple Inc. (AAPL), Amazon.com, Inc. (AMZN), and Alphabet Inc. (GOOGL) came into existence, investors have still made multiples of their investment and materially outperformed the S&P 500.

Growth of \$100 since 2007



Source - Bloomberg, RBC Wealth Management; data through 8/31/17

Disclosures and disclaimers

Author

Lindsay Strickland, Portfolio Analyst lindsay.strickland@rbc.com; RBC Capital Markets, LLC

Analyst certification

All of the views expressed in this report accurately reflect the personal views of the responsible analyst(s) about any and all of the subject securities or issuers. No part of the compensation of the responsible analyst(s) named herein is, or will be, directly or indirectly, related to the specific recommendations or views expressed by the responsible analyst(s) in this report.

Important disclosures

In the U.S., RBC Wealth Management operates as a division of RBC Capital Markets, LLC. In Canada, RBC Wealth Management includes, without limitation, RBC Dominion Securities Inc., which is a foreign affiliate of RBC Capital Markets, LLC. This report has been prepared by RBC Capital Markets, LLC., which is an indirect wholly-owned subsidiary of the Royal Bank of Canada and, as such, is a related issuer of Royal Bank of Canada.

With respect to the companies that are the subject of this publication, clients may access current disclosures of RBC Wealth Management and its affiliates by accessing our web site at http://www.rbccm.com/GLDisclosure/PublicWeb/ DisclosureLookup.aspx?EntityID=2 or by mailing a request for such information to RBC Wealth Management Research Publishing, 60 South Sixth Street, Minneapolis, MN 55402.

References to a Recommended List in the recommendation history chart may include one or more recommended lists or model portfolios maintained by RBC Wealth Management or one of its affiliates. RBC Wealth Management recommended lists include the Guided Portfolio: Prime Income (RL 6), the Guided Portfolio: Dividend Growth (RL 8), the Guided Portfolio: ADR (RL 10), and the Guided Portfolio: All Cap Growth (RL 12), and former lists called the Guided Portfolio: Large Cap (RL 7), the Guided Portfolio: Midcap 111 (RL 9), and the Guided Portfolio: Global Equity (U.S.) (RL 11). RBC Capital Markets recommended lists include the Strategy Focus List and the Fundamental Equity Weightings (FEW) portfolios. The abbreviation 'RL On' means the date a security was placed on a Recommended List. The abbreviation 'RL Off' means the date a security was removed from a Recommended List.

Distribution of Ratings - RBC Capital Markets, LLC Equity Research As of June 30, 2017					
				Investment Banking Services	
			Provided During	Provided During Past 12 Months	
Rating	Count	Percent	Count	Percent	
Buy [Top Pick & Outperform]	826	52.01	293	35.47	
Hold [Sector Perform]	657	41.37	144	21.92	
Sell [Underperform]	105	6.61	7	6.67	

Distribution of ratings

For the purpose of ratings distributions, regulatory rules require member firms to assign ratings to one of three rating categories - Buy, Hold/Neutral, or Sell - regardless of a firm's own rating categories. Although RBC Capital Markets, LLC ratings of Top Pick (TP)/Outperform (O), Sector Perform (SP), and Underperform (U) most closely correspond to Buy, Hold/Neutral and Sell, respectively, the meanings are not the same because our ratings are determined on a relative basis (as described below).

Explanation of RBC Capital Markets, LLC Equity rating system

An analyst's "sector" is the universe of companies for which the analyst provides research coverage. Accordingly, the rating assigned to a particular stock represents solely the analyst's view of how that stock will perform over the next 12 months relative to the analyst's sector average. Although RBC Capital Markets, LLC ratings of Top Pick (TP)/ Outperform (O), Sector Perform (SP), and Underperform (U) most closely correspond to Buy, Hold/Neutral and Sell, respectively, the meanings are not the same because our ratings are determined on a relative basis (as described below).

Ratings

Top Pick (TP): Represents analyst's best idea in the sector; expected to provide significant absolute total return over 12 months with a favorable risk-reward ratio. Outperform (O): Expected to materially outperform sector average over 12 months. Sector Perform (SP): Returns expected to be in line with sector average over 12 months. Underperform (U): Returns expected to be materially below sector average over 12 months.

Risk Rating:

As of March 31, 2013, RBC Capital Markets, LLC suspends its Average and Above Average risk ratings. The Speculative risk rating reflects a security's lower level of financial or operating predictability, illiquid share trading volumes, high balance sheet leverage, or limited operating history that result in a higher expectation of financial and/or stock price volatility.

Valuation and Risks to Rating and Price Target

When RBC Capital Markets, LLC assigns a value to a company in a research report, FINRA Rules and NYSE Rules (as incorporated into the FINRA Rulebook) require that the basis for the valuation and the impediments to obtaining that valuation be described. Where applicable, this information is included in the text of our research in the sections entitled "Valuation" and "Risks to rating and price target", respectively.

The analyst(s) responsible for preparing this research report received compensation that is based upon various factors, including total revenues of RBC Capital Markets, LLC, and

RBC Capital Markets has fundamental research of:

Alphabet Inc. (GOOGL; Outperform; \$949.89)

Amazon.com, Inc. (AMZN; Outperform; \$979.47)

Apple Inc. (AAPL; Outperform; \$161.26)

CBOE Holdings, Inc. (CBOE; Outperform; \$103.68)

Expedia, Inc. (EXPE; Outperform; \$143.97)

International Business Machines Corporation (IBM; Sector Perform; \$142.90)

JPMorgan Chase & Co. (JPM; Outperform; \$88.53)

Microsoft Corporation (MSFT; Outperform; \$74.34)

NVIDIA Corporation (NVDA; Outperform; \$166.58)

Our third-party research provider has fundamental research

Advanced Micro Devices Inc. (AMD; Neutral; \$12.63)

RBC Capital Markets analysts have received (or will receive) compensation based in part upon the investment banking revenues of RBC Capital Markets.

Other disclosures

Prepared with the assistance of our national research sources. RBC Wealth Management prepared this report and takes sole responsibility for its content and distribution. The content may have been based, at least in part, on material provided by our third-party correspondent research services. Our third-party correspondent has given RBC Wealth Management general permission to use its research reports as source materials, but has not reviewed or approved this report, nor has it been informed of its publication. Our third-party correspondent may from time to time have long or short positions in, effect transactions in, and make markets in securities referred to herein. Our third-party correspondent may from time to time perform investment banking or other services for, or solicit investment banking or other business from, any company mentioned in this report.

RBC Wealth Management endeavors to make all reasonable efforts to provide research simultaneously to all eligible clients, having regard to local time zones in overseas jurisdictions. In certain investment advisory accounts, RBC Wealth Management will act as overlay manager for our clients and will initiate transactions in the securities referenced herein for those accounts upon receipt of this report. These transactions may occur before or after your receipt of this report and may have a short-term impact on the market price of the securities in which transactions occur. RBC Wealth Management research is posted to our proprietary Web sites to ensure eligible clients receive coverage initiations and changes in rating, targets, and opinions in a timely manner. Additional distribution may be done by sales personnel via e-mail, fax, or regular mail. Clients may also receive our research via third-party vendors. Please contact your RBC

Wealth Management Financial Advisor for more information regarding RBC Wealth Management research.

Conflicts Disclosure: RBC Wealth Management is registered with the Securities and Exchange Commission as a broker/ dealer and an investment adviser, offering both brokerage and investment advisory services. RBC Wealth Management's Policy for Managing Conflicts of Interest in Relation to Investment Research is available from us on our website at http://www.rbccm.com/GLDisclosure/PublicWeb/DisclosureLookup.aspx?EntityID=2. Conflicts of interests related to our investment advisory business can be found in Part II of the Firm's Form ADV or the Investment Advisor Group Disclosure Document. Copies of any of these documents are available upon request through your Financial Advisor. We reserve the right to amend or supplement this policy, Part II of the ADV, or Disclosure Document at any time.

The authors are employed by one of the following entities: RBC Wealth Management, a division of RBC Capital Markets, LLC, a securities broker-dealer with principal offices located in Minnesota and New York, USA; and by RBC Dominion Securities Inc., a securities broker-dealer with principal offices located in Toronto, Canada.

The Global Industry Classification Standard ("GICS") was developed by and is the exclusive property and a service mark of MSCI Inc. ("MSCI") and Standard & Poor's Financial Services LLC ("S&P") and is licensed for use by RBC. Neither MSCI, S&P, nor any other party involved in making or compiling the GICS or any GICS classifications makes any express or implied warranties or representations with respect to such standard or classification (or the results to be obtained by the use thereof), and all such parties hereby expressly disclaim all warranties of originality, accuracy, completeness, merchantability and fitness for a particular purpose with respect to any of such standard or classification. Without limiting any of the foregoing, in no event shall MSCI, S&P, any of their affiliates or any third party involved in making or compiling the GICS or any GICS classifications have any liability for any direct, indirect, special, punitive, consequential or any other damages (including lost profits) even if notified of the possibility of such damages.

Disclaimer

The information contained in this report has been compiled by RBC Wealth Management, a division of RBC Capital Markets, LLC, from sources believed to be reliable, but no representation or warranty, express or implied, is made by Royal Bank of Canada, RBC Wealth Management, its affiliates or any other person as to its accuracy, completeness or correctness. All opinions and estimates contained in this report constitute RBC Wealth Management's judgment as of the date of this report, are subject to change without notice and are provided in good faith but without legal responsibility. Past performance is not a guide to future performance, future returns are not guaranteed, and a loss of original capital may occur. Every province in Canada, state in the U.S., and most countries throughout the world have their own laws regulating the types of securities and other investment products which may be offered to their residents, as well as the process for doing so. As a result, the securities discussed in this report may not be eligible for sale in some jurisdictions. This report is not, and under no circumstances should be construed as, a solicitation to act as securities broker or dealer in any jurisdiction by any person or company that is not legally permitted to carry on the business of a securities broker or dealer in that jurisdiction. Nothing in this report constitutes legal, accounting or tax advice or individually tailored investment advice. This material is prepared for general circulation to clients, including clients who are affiliates of RBC Wealth Management, and does not have regard to the particular circumstances or needs of any specific person who may read it. The investments or services contained in this report may not be suitable for you and it is recommended that you consult an independent investment advisor if you are in doubt about the suitability of such investments or services. To the full extent permitted by law neither RBC Wealth Management nor any of its affiliates, nor any other person, accepts any liability whatsoever for any direct or consequential loss arising from any use of this report or the information contained herein. No matter contained in this document may be reproduced or copied by any means without the prior consent of RBC Wealth Management. In the U.S., RBC Wealth Management operates as a division of RBC Capital Markets, LLC. In Canada, RBC Wealth Management includes, without limitation, RBC Dominion Securities Inc., which is a foreign affiliate of RBC Capital Markets, LLC. This report has been prepared by RBC Capital Markets, LLC. Additional information available upon request.

Copyright @ RBC Capital Markets, LLC, 2017 - Member NYSE/FINRA/SIPC. All rights reserved.