

# Market Maps

January 2021

#### Bob Dickey, Technical Strategist, Portfolio Advisory Group

RBC Capital Markets, LLC / Portfolio Advisory Group All values in U.S. dollars and priced as of December 31, 2020, unless otherwise noted

For Disclosures, see slide 14

Investment and insurance products offered through RBC Wealth Management are not insured by the FDIC or any other federal government agency, are not deposits or other obligations of, or guaranteed by, a bank or any bank affiliate, and are subject to investment risks, including possible loss of the principal amount invested.



# Short-term market: S&P 500 - 12 years

#### \$SPX S&P 500 Large Cap Index INDX. @ StockCharts.com 31-Dec-2020 2900 2800 2700 2600 2500 2400 2300 2200 2100 2000 1900 WWW 1800 1700 1600 1500 1400 1300 1200 1100 The S&P is in a long-term rising channel that it has been in for the past 12 years, except for the brief three-month "black swan" COVID-19 drop of last 1000 year. The new normal for the stock market appears to still be the same 900 overall uptrend that has been in effect for years, but the channel that it is trading in is 25% wide, which still allows for volatility and movement within 800 the range and also will likely see further swings in the bullish and bearish sentiment as the overall uptrend continues. 700 09 Ó 10 À JÓ 11 À JÓ 12 À JÓ 13 À JÓ 14 À JÓ 15 À JÓ 16 À JÓ 17 À JÓ 18 À JÓ 19 À Ó 20 Ĵ. Ĵ.

Chart courtesy of StockCharts.com and RBC Wealth Management; Past performance does not guarantee future results.



### Long-term market cycles 1925–2020

\$SPX S&P 500 Large Cap Index INDX

@ StockCharts.com

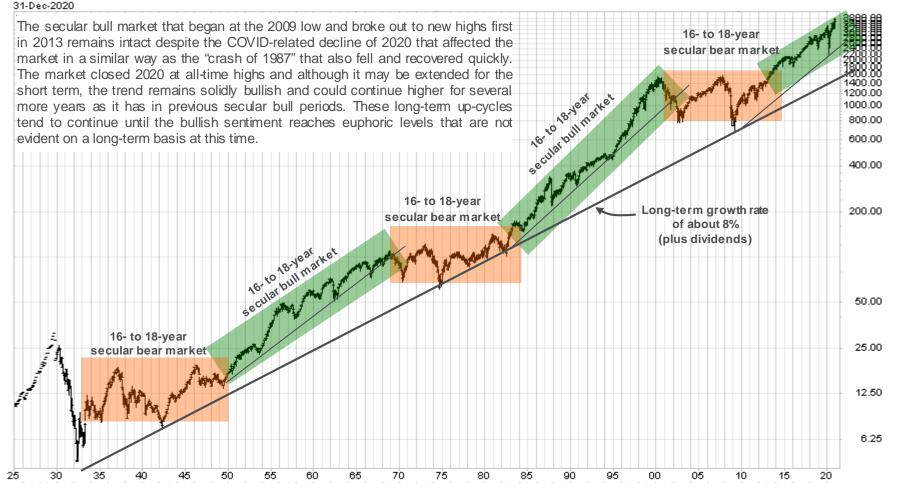


Chart courtesy of StockCharts.com and RBC Wealth Management; Past performance does not guarantee future results.



# DJIA with 4-month and 13-month moving averages

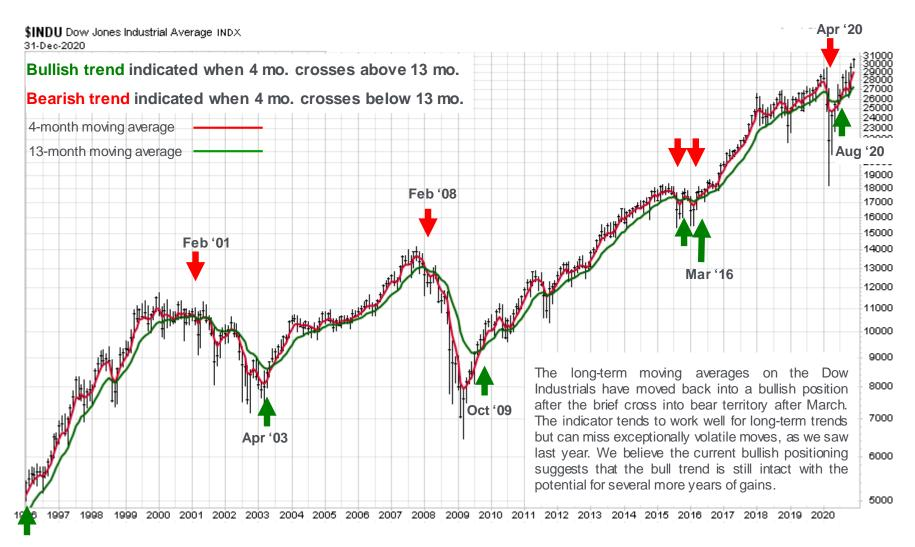


Chart courtesy of StockCharts.com and RBC Wealth Management; Past performance does not guarantee future results.



#### Investor sentiment – 30 years

#### AAIIBULL AAII BUIIS INDX

@ StockCharts.com

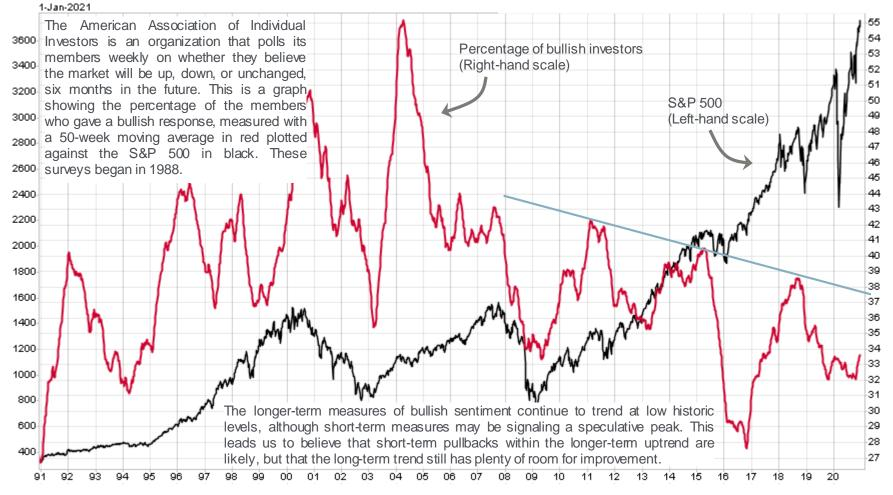


Chart courtesy of StockCharts.com and RBC Wealth Management



# TSX Composite – 12 years

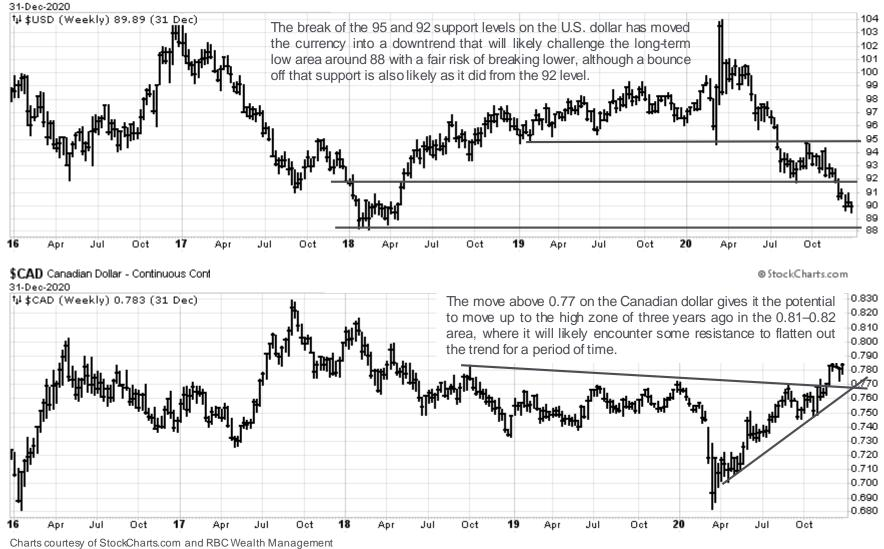




# Currencies – 5-year trends

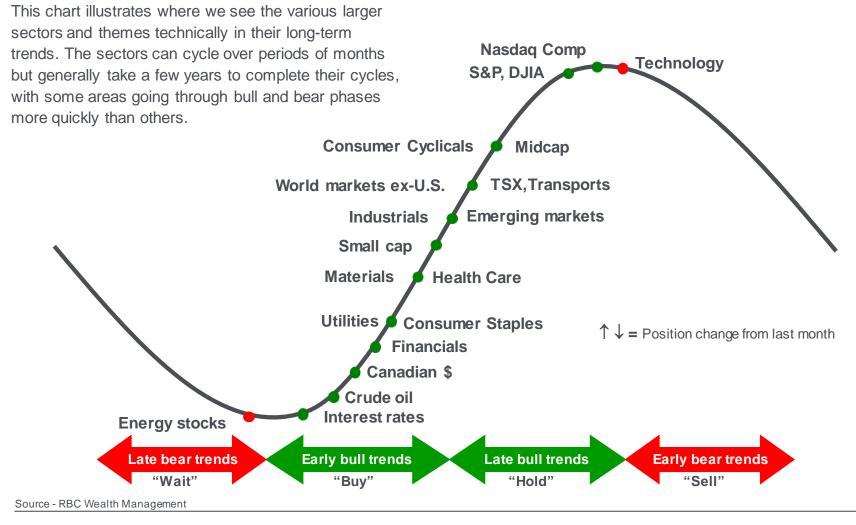
\$USD US Dollar Index

@ StockCharts.com





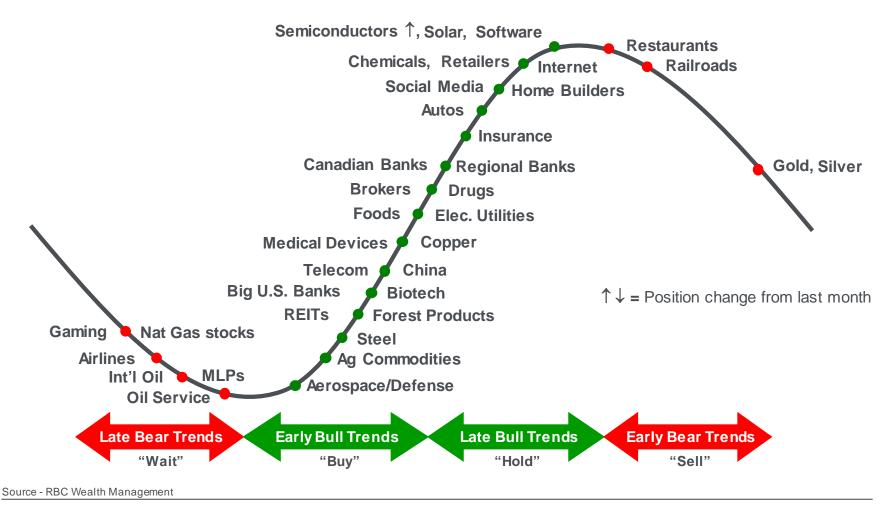
# S&P sectors & market indexes cycle positions Relative positioning of major sectors within their individual cycles





# Select groups cycle positions

Our relative positioning of groups of interest within their individual bull and bear cycles





#### Gold – 12 years



Oct09 AprJul Oct10 AprJul Oct11 AprJul Oct12 AprJul Oct13 AprJul Oct14 AprJul Oct15 AprJul Oct16 AprJul Oct17 AprJul Oct18 AprJul Oct19 AprJul Oct20 AprJul Oct

Chart courtesy of StockCharts.com and RBC Wealth Management; Past performance does not guarantee future results. Investments in securities related to gold and other precious metals and minerals are considered speculative and are impacted by a host of worldwide economic, financial, and political factors.



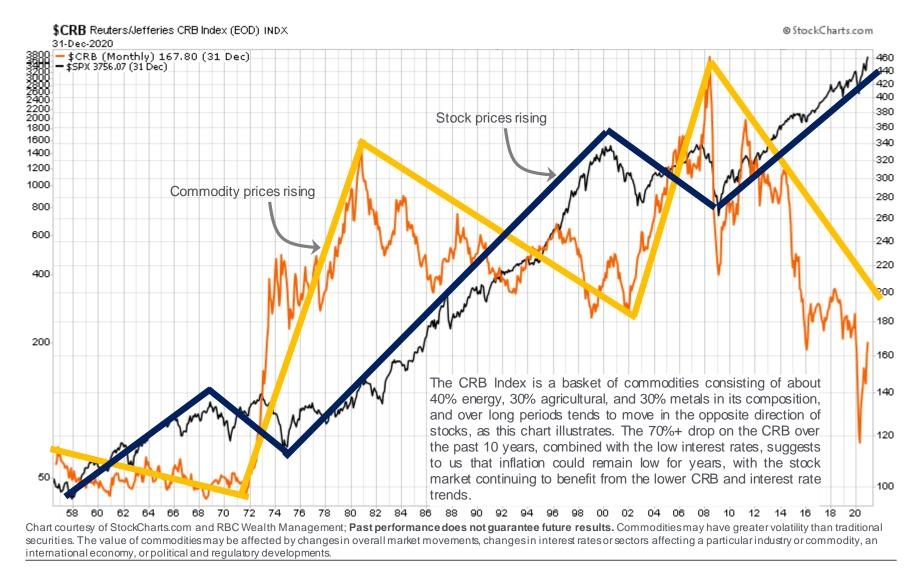
# Oil – 10 years



Chart courtesy of StockCharts.com and RBC Wealth Management; Past performance does not guarantee future results. Commodities may have greater volatility than traditional securities. The value of commodities may be affected by changes in overall market movements, changes in interest rates or sectors affecting a particular industry or commodity, an international economy, or political and regulatory developments.



# Stocks vs. commodities - 60 years



Portfolio Advisory Group | Market Maps



# 10-year Treasury note yield for 150 years



Chart courtesy of MultPL.com and RBC Wealth Management; Past performance does not guarantee future results.



# Disclosures

The information contained in this communication has been compiled from sources believed to be reliable, but no representation or warranty, express or implied, is made by RBC Wealth Management, its affiliates or any other person as to its accuracy, completeness or correctness. All opinions and estimates contained in this communication constitute the author's judgment as of the date of this communication, are subject to change without notice and are provided in good faith but without legal responsibility. Nothing in this communication constitutes legal, accounting or tax advice or individually tailored investment advice. This material is prepared for general circulation to clients and has been prepared without regard to the individual financial circumstances and objectives of persons who receive it. The investments or services contained in this communication may not be suitable for you and it is recommended that you consult your Financial Advisor if you are in doubt about the suitability of such investments or services. Past performance is not a guide to future performance, future returns are not guaranteed, and a loss of original capital may occur. This communication is not, and under no circumstances should be construed as, a solicitation to act as a Financial Advisor. To the full extent permitted by law neither RBC Wealth Management nor any of its affiliates, nor any other person, accepts any liability whatsoever for any direct, indirect or consequential loss arising from, or in connection with, any use of this communication or the information contained herein. No matter contained in this communication may be reproduced or copied by any means without the prior written consent of RBC Wealth Management in each instance. This communication is not a research report or a product of RBC Capital Markets' Research Department. As such, this communication may not be independent of RBC Capital Markets' proprietary interests. RBC Capital Markets may trade the securities discussed in this communication for its own account and on a discretionary basis on behalf of certain clients. Unless otherwise specified, the views expressed herein are the author's and may differ from the views of RBC Capital Markets' / RBC Wealth Management's Research Department and from the views of others within RBC Capital Markets and RBC Wealth Management. The information in the body of this communication is intended to provide general company and/or market commentary, is not intended to provide a sufficient basis for an investment decision.

RBC Wealth Management, a division of RBC Capital Markets, LLC, member NYSE/FINRA/SIPC. © 2020 All rights reserved

